PlantPAx[™] Distributed Control System (DCS) Demonstrator - Pressure, Flow, Level, Temperature 8095450 (3531-V5)





* The product images shown in this document are for illustration purposes; actual products may vary. Please refer to the Specifications section of each product/item for all details. Festo Didactic reserves the right to change product images and specifications at any time without notice.

LabVolt Series

Datasheet

Festo Didactic en 220 V - 50 Hz 04/2025

Table of Contents

General Description	3
PID Loop Tuning	4
Features & Benefits	5
List of Equipment	5
List of Manuals	5
Table of Contents of the Manual(s)	5
Additional Equipment Required to Perform the Exercises (Purchased separately)	6
Additional Equipment Required to Perform the Exercises (Purchased separately)	6
Additional Equipment Required to Perform the Exercises (Purchased separately)	6
Additional Equipment Required to Perform the Exercises (Purchased separately)	6
Additional Equipment Required to Perform the Exercises (Purchased separately)	6
Additional Equipment Required to Perform the Exercises (Purchased separately)	6
Additional Equipment Required to Perform the Exercises (Purchased separately)	6
Additional Equipment Required to Perform the Exercises (Purchased separately)	6
Additional Equipment Required to Perform the Exercises (Purchased separately)	7
Additional Equipment Required to Perform the Exercises (Purchased separately)	7
Additional Equipment Required to Perform the Exercises (Purchased separately)	7
Additional Equipment Required to Perform the Exercises (Purchased separately)	7
Additional Equipment Required to Perform the Exercises (Purchased separately)	7
Additional Equipment Required to Perform the Exercises (Purchased separately)	7
Additional Equipment Required to Perform the Exercises (Purchased separately)	7
Additional Equipment Required to Perform the Exercises (Purchased separately)	7
Additional Equipment Required to Perform the Exercises (Purchased separately)	7
Additional Equipment Required to Perform the Exercises (Purchased separately)	7
Additional Equipment Required to Perform the Exercises (Purchased separately)	8
Additional Equipment Required to Perform the Exercises (Purchased separately)	8
Additional Equipment Required to Perform the Exercises (Purchased separately)	8
Additional Equipment Required to Perform the Exercises (Purchased separately)	8
Additional Equipment Required to Perform the Exercises (Purchased separately)	8
Additional Equipment Required to Perform the Exercises (Purchased separately)	8
Additional Equipment Required to Perform the Exercises (Purchased separately)	8
Equipment Description	8
Optional Equipment Description	

General Description

The Distributed Control System (DCS) Demonstrator is a modular demonstration unit capable of showing reallife process applications across a wide range of industries, including water and wastewater, oil refining, petrochemical, and food processing.

The PlantPAx DCS Training System is a demonstrator that can be used to train students on the instruments used to control or monitor industrial processes including temperature, pressure, flow, and level process variables. The training system is configured to teach different types of PID process control loops as well as different type of control strategies. The system is capable to monitor Pressure, Flow and Temperature process variables. The Demonstrator features two level PID control loops working simultaneously to maintain a stable level in each column even when disturbance occurs. The PID Level control loop of the large column works in Cascade mode with the flow rate and use a pneumatic control valve as a the final element.

The Demonstrator also features a pressure control loop that maintain a stable pressure at the inlet of the large column. The pressure control loop uses the centrifugal pump with an industrial variable frequency drive to maintain the desired pressure.

The Learning System uses modern equipment and user guides that will explain students on how to configure and use devices found in the process industry. The system also features a sequencer performing an automatic start-up sequence to facilitate the operation of the system.

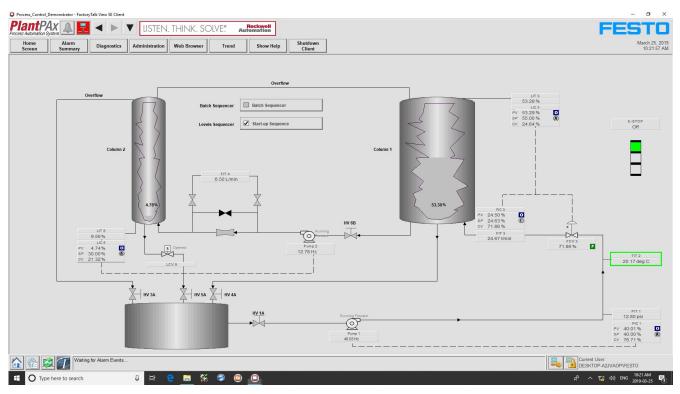
The Demonstrator features a batch sequencer that permit to fill-up the small column with four different amount of water and running the batches permit to the trainee to see the impact of the process stability.

The PlantPAx[™] DCS Demonstrator uses four different communication protocols between smart devices and smart transmitters. The four protocols are HART[®], FOUNDATION[™] Fieldbus, Profibus PA and Ethernet/IP.

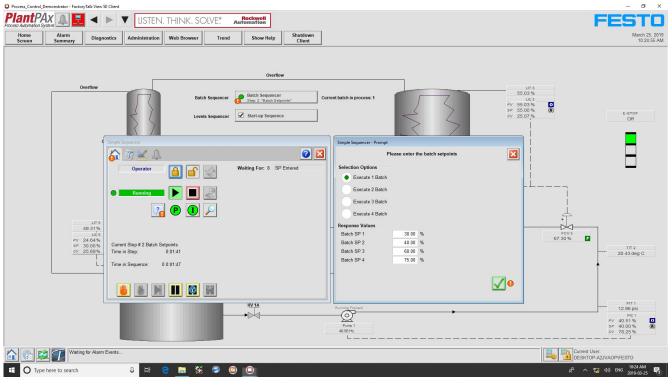
The HART[®] protocol shall enable communication between devices by superimposing digital signals on top of the existing 4-20 mA outputs. The FOUNDATION™ Fieldbus, Profibus PA and Ethernet I/P protocols shall work in the same manner as a Local Area Network (LAN) for smart devices. Each protocol has the option to be configured manually or through a computer using either a DCS system or an optional configuration software.

It is also possible to edit the HMI interface and the PLC program to change the control strategies using two optional software such as FactoryTalk Site Edition Studio and RSLogix 5000 Full Edition.


FactoryTalk Site Edition Station software is required and this one not included with the Demonstrator.



Main Screen



Batch Sequencer



Features & Benefits

- Smart transmitters using Hart, FOUNDATION Fieldbus, Profibus PA, Ethernet/IP communication protocols
- Many types of transmitters: Differential-pressure, Radar, Magnetic, Temperature
- Ethernet communication for variable frequency drives
- High-speed, touch screen computer
- Industrial Control Cabinet
- Advanced Network

List of Equipment

Qty	Description	Model number
1	Familiarization with the Process Control Demonstrator	590096 (52466-E0)
1	PlantPAx DCS Training System - Pressure, Flow, Level, Temperature	_ 8095451 (46801-V5)

List of Manuals

Description

	number
Electromagnetic Flow Meters (Workbook)	585123 (85990-00)
Electromagnetic Flow Meters (Workbook (Instructor))	585126 (85990-10)
Control Valves (User Guide)	585145 (86001-E0)
Radar Level Transmitters (Workbook)	589760 (52200-00)
Radar Level Transmitters (Workbook (Instructor))	589762 (52200-10)
Familiarization with the Process Control Demonstrator (User Guide)	590096 (52466-E0)

Table of Contents of the Manual(s)

Electromagnetic Flow Meters (Workbook) (585123 (85990-00))

• 1 Fundamentals of the Electromagnetic Flowmeters

Control Valves (User Guide) (585145 (86001-E0))

- 1 Basic Control Valve Theory
- 2 Basic Control Valve (46950-B)
- 3 Pneumatic Control Valve with a Positioner (46950-A)
- 4 Control Valve with DVC2000 (46950-0)
- 5 Control Valve with DVC6000 HART/FF (46950-E/-D)
- 6 Control Valve with DVC6200 HART/FF (46950-E/-D)
- 7 Electric Control Valve (46950-C)

Radar Level Transmitters (Workbook) (589760 (52200-00))

• 1 Fundamentals of Radar Level Transmitters

Familiarization with the Process Control Demonstrator (User Guide) (590096 (52466-E0))

- 1 Process Control Demonstrator
- 2 Control Panel
- 3 Disconnect Switch and Emergency Push-Button
- 4 AC Drives
- 5 PLC Fundamentals
- 6 The Human-Machine Interface
- 7 Process Columns

Manual

- 8 Differential-Pressure Transmitter ٠
- 9 Radar Level Transmitters
- 10 Electromagnetic Flow Transmitter ٠
- 11 Temperature Probes and Transmitter ٠
- 12 Three-Valve Manifold •
- 13 Solenoid Valve ٠
- 14 Control Valve •
- 15 Venturi Tube
- 16 Rotameter

Additional Equipment Required to Perform the Exercises (Purchased separately)

		· · ·
Qty	Description	Model number
1	Calibration Kit	588416 (46980-00)
Ad	ditional Equipment Required to Perform the Exe	TCİSES (Purchased separately)
Qty	Description	Model number
1	Calibration Kit	
Ad	ditional Equipment Required to Perform the Exe	rcises (Purchased separately)
Qty	Description	Model
1	Calibration Kit	number 588416 (46980-00)
Ad	ditional Equipment Required to Perform the Exe	TCISES (Purchased separately)
Qty	Description	Model
1	Calibration Kit	number 588416 (46980-00)
Ad	ditional Equipment Required to Perform the Exe	rcises (Purchased separately)
Qty	Description	Model number
1	Calibration Kit	
Ad	ditional Equipment Required to Perform the Exe	TCISES (Purchased separately)
Qty	Description	Model number
1	Calibration Kit	
Ad	ditional Equipment Required to Perform the Exe	TCISES (Purchased separately)
Qty	Description	Model
1	Calibration Kit	number 588416 (46980-00) 588416
Ad	ditional Equipment Required to Perform the Exe	
Qty	Description	Model
1	Calibration Kit	588416 (46980-00)

Additional Equipment Required to Perform the Exercises (Purchased separately)

Qty	Description	Model number
1	Calibration Kit	
Ado	ditional Equipment Required to Perform the Exercis	Ges (Purchased separately)
Qty	Description	Model number
1	Calibration Kit	
Ado	ditional Equipment Required to Perform the Exercis	ES (Purchased separately)
Qty	Description	Model number
1	Calibration Kit	
Ado	ditional Equipment Required to Perform the Exercis	Ges (Purchased separately)
Qty	Description	Model
1	Calibration Kit	number 588416 (46980-00)
Ado	ditional Equipment Required to Perform the Exercis	Ges (Purchased separately)
	Description	Model
1	Calibration Kit	number 588416 (46980-00)
Ado	ditional Equipment Required to Perform the Exercis	Ges (Purchased separately)
	Description	Model
1	Calibration Kit	number 588416 (46980-00)
Ado	ditional Equipment Required to Perform the Exercis	Ges (Purchased separately)
Qty	Description	Model
1	Calibration Kit	number 588416 (46980-00)
Ado	ditional Equipment Required to Perform the Exercis	Ges (Purchased separately)
	Description	Model
•	Calibration Kit	number 588416 (46980-00)
	ditional Equipment Required to Perform the Exercis	
	Description	Model
•	Calibration Kit	number 588416 (46980-00)
	ditional Equipment Required to Perform the Exercis	
	Description	Model
ענע	Description	number

1 Calibration Kit ______ 588416 (46980-00)

Additional Equipment Required to Perform the Exercises (Purchased separately)

Qty	Description	Model number
1	Calibration Kit	
Ade	ditional Equipment Required to Perform the Exercises	(Purchased separately)
Qty	Description	Model number
1	Calibration Kit	
Ade	ditional Equipment Required to Perform the Exercises	(Purchased separately)
Qty	Description	Model number
1	Calibration Kit	
Ade	ditional Equipment Required to Perform the Exercises	(Purchased separately)
Qtv	Description	Model
	Calibration Kit	number 588416 (46980-00)
_	ditional Equipment Required to Perform the Exercises	
	Description	Model
1	Calibration Kit	number 588416 (46980-00)
Ade	ditional Equipment Required to Perform the Exercises	
Qty	Description	Model
1	Calibration Kit	number 588416 (46980-00)
Ade	ditional Equipment Required to Perform the Exercises	(Purchased separately)
Qty	Description	Model
	Calibration Kit	number 588416 (46980-00)
Εqι	uipment Description	
	ntPAx DCS Training System - Pressure, Flow, Level, Temperatur 95451 (46801-V5)	e
List	of Manuals	
De	escription	Manual number
Ele	ectromagnetic Flow Meters (Workbook)	
	ectromagnetic Flow Meters (Workbook (Instructor))	
	ontrol Valves (User Guide)	
Λđ	adar Level Transmitters (Workbook)	

Radar Level Transmitters (Workbook (Instructor)) ______589762 (52200-10)

Table of Contents of the Manual(s)

Electromagnetic Flow Meters (Workbook) (585123 (85990-00))

• 1 Fundamentals of the Electromagnetic Flowmeters

Control Valves (User Guide) (585145 (86001-E0))

- 1 Basic Control Valve Theory
- 2 Basic Control Valve (46950-B)
- 3 Pneumatic Control Valve with a Positioner (46950-A)
- 4 Control Valve with DVC2000 (46950-0)
- 5 Control Valve with DVC6000 HART/FF (46950-E/-D)
- 6 Control Valve with DVC6200 HART/FF (46950-E/-D)
- 7 Electric Control Valve (46950-C)

Radar Level Transmitters (Workbook) (589760 (52200-00))

• 1 Fundamentals of Radar Level Transmitters

Optional Equipment Description

Calibration Kit (Optional) 588416 (46980-00)



The Calibration Kit includes the equipment required to precisely adjust the control valves and to perform diagnostic tests on electrical devices. The kit contains a Fluke 725 multifunction process calibrator which can act as a source and measure different parameters. A calibration pump completes the kit and is used to calibrate pressure devices.

A Calibration Kit, Model 46980 or 46981, is required to characterize and tune processes in the Pressure, Flow, Level, and Temperature Process Training Systems.

Description	Manual number
(Workbook)	594085 (54387-00)

Manual

Reflecting the commitment of Festo Didactic to high quality standards in product, design, development, production, installation, and service, our manufacturing and distribution facility has received the ISO 9001 certification.

Festo Didactic reserves the right to make product improvements at any time and without notice and is not responsible for typographical errors. Festo Didactic recognizes all product names used herein as trademarks or registered trademarks of their respective holders. © Festo Didactic Inc. 2025. All rights reserved.

Festo Didactic SE

Rechbergstrasse 3 73770 Denkendorf Germany

P. +49(0)711/3467-0 F. +49(0)711/347-54-88500

Festo Didactic Inc.

607 Industrial Way West Eatontown, NJ 07724 United States

P. +1-732-938-2000 F. +1-732-774-8573

Festo Didactic Ltée/Ltd

675 rue du Carbone Québec QC G2N 2K7 Canada

P. +1-418-849-1000 F. +1-418-849-1666

www.labvolt.com

www.festo-didactic.com